

TECHNICAL MANUAL

Together. A passion for hain."

IGORA VIBRANCE[®]

OUR STATE-OF-THE-ART, MOISTURIZING, DEMI-PERMANENT HAIR COLOR, WITH A LIQUID FORMULA THAT CAN TURN INTO A GEL OR CREAM FOR MORE SERVICE OPTIONS.

MOREPERFORMANCE

Up to 100% more Insta Shine* PLUS hair protection with a Moisture Protecting complex

MORECONVENIENCE**

The liquid formula with 1:1 mixing ratio allows for an easier formulation, faster mixing and more efficient application**

MOREVERSATILITY**

The liquid demi that allows you to choose either a Gel or a Cream consistency. Experience the ease of use of a Gel, or the precision which only a Cream can offer


MORECHO

Offer your clients the full range of demi services (Tone-on-tone, Pastel Toning, Fashion Toning, Neutralization / Color Correction, Color Refreshing, Clear Glossing) with over 60 shades that harmoniously match IGORA ROYAL®

> VIBPANC ONE ON TONE COLORAT

' vs. uncolored hair **vs. old formula

DISCOVER HOW IGORA VIBRANCE CAN DO MORE FOR YOUR BUSINESS.



MOISTURE PROTECTING COMPLEX WITH

AQUAXYL





The formula with **AQUAXYL**[™] stabilizes the inner moisture level of the hair through a combination of sugar molecules and vitamins.

This "Anti-dehydration shield" together with using up to 40% less alkalizing agents (MEA)*** creates a clean canvas for an even color result and helps protect against hair breakage.





It helps control the moisture level within the hair during the development process and stabilizes the inner structure of the hair.

The alcohol-free formula enriched with Vitamin B3 and B5 helps shield and evens the hair surface for vibrant shine.

** MEA= Monoethanolamine

THE IGORA® COLOR

| Color Depth | Tone Direction |
|------------------------|---------------------------|
| | -0 natural (neutral) |
| 1 – black | -1 cendré (blue/violet) |
| | -2 ash (blue) |
| 3 – dark brown | -3 matte (green) |
| 4 – medium brown | -4 beige (muted gold) |
| 5 – light brown | -5 gold (gold) |
| 6 – dark blonde | -6 chocolate (warm brown) |
| 7 – medium blonde | -7 copper (orange) |
| 8 – light blonde | -8 red (red) |
| 9 – extra light blonde | -9 violet (violet) |

The system is based on a combination of numbers. The number in front of the dash (**7**-57): Indicates the ideal depth and base

for the shade. The number(s) after the dash (7-57): First number after the dash indicates

the primary tone direction. The second number after the dash shows the secondary tone (minor tone) or the number zero indicates a neutral tone to achieve additional white blending.

-0 -16 -42 -4 -5 -46 -65 -00 -6 -67 -7 -76 -3 0-33 -48 -68 -8 0-99 24 0-11 -2 -98 -21 -29 -9 -12 -1 -19

PORTFOLIO OVERVIEW

| Natu | urals | | | | Gold | ls | | | | Cho | colate | 5 | | | Reds | ; | | | Pastels | | Boos | sters |
|-----------------------|------------|------|------|-----------|-------------|------|------|-----------|------|-----|--------|------|------|------|------|------|------|------|---------|-------|-----------|-------|
| REPERTING AND ADDRESS | •• 9-00 | 9-1 | | • 9-24 | 9 -4 | 9-42 | | • 9-55 | 9-57 | | | 9-65 | | | 9-7 | | | | 9.5-1 | 10-1 | • 0-11 | 0-00 |
| 8-0 | | 8-11 | 8-19 | | | | 8-46 | | | | | | | | | | | | 9.5-19 | 10-12 | 0-22 | |
| 7-0 | 7-00 | 7-1 | 7-21 | 7-24 | 7-4 | 7-42 | 7-48 | 7-55 | 7-57 | | | 7-65 | | | 7-77 | | 7-88 | | 9.5-21 | 10-19 | 0-33 | |
| 6-0 | | 6-12 | 6-16 | | | | 6-46 | | | 6-6 | 6-63 | | | 6-68 | | 6-78 | | 6-99 | 9.5-4 | 10-4 | 0-55 | |
| 5-0 | 5-00 | 5-1 | 5-16 | 5-21 | 5-4 | | | 5-5 | 5-57 | | | 5-65 | 5-67 | | 5-7 | | 5-88 | | 9.5-46 | 10-5 | 0-77 | |
| 4-0 | | 4-13 | | | | | 4-46 | | | 4-6 | 4-63 | | | 4-68 | | | | 4-99 | 9.5-49 | | 0-88 | |
| 3-0 | | | 3-19 | | | | | | | | | 3-65 | | | | | | | 9.5-5 | | 0-89 | |
| 1-0 | | | | | | | | | | | | | | | | | | | 9.5-98 | | 0-99 | |

• IGORA ROYAL[®] • IGORA[®] COLOR10

| | Naturals: | Naturals Extra: | Fashion Shades: | Pastels: | Boosters and Neutralizers: | Clear with activator: |
|--------------------------|---|--|--|--|--|---|
| | -0, -1, -4 | -00 | -2, -5, -6, -7, -8, -9 | 9.5-, 10- | 0- | 0-00 |
| What it is | Neutral to cool tones with up to 50% white hair blending | Intensely pigmented natural shades for up to 70% white hair blending | Rich and intense colors with vibrant tonal directions | Pastel tones to create vivid pastels or pastel toning on level 9 & lighter | Neutralizers: Provide cool tonal directions Boosters: Boost fashion tone directions on all bases | Pure Gloss: Intensify natural color and condition Diluter: Reduces pigment concentration in highly pigmented shades |
| Service Opportunities | Dual-System Application, Tone-on-tone, Neutralization | For virgin and re-growth application | Dual-System Application, Tone-on-tone, Fashion Toning | Pastel Toning, Neutralization / Correcting | Fashion Toning, Pastel Toning, Pre-Pigmentation | Clear Glossing and Diluting |
| White Blending | Up to 50% | Up to 70% | Up to 50% | | en alas | |
| Longevity | Up to 25 shampoos | Up to 25 shampoos | Up to 25 shampoos | Up to 12 shampoos for 9.5- and up to 6 shampoos for 10- | Up to 12 shampoos | |

C

VIBRANC TOME ON TOME COLOP Ø

DETERMINING THE **RIGHT SHADE**

All shades are shown on the **ideal base for the shade**, indicated by the number in front of the dash, to deliver a true to swatch result:

- Identify natural base hair color, color depth, and texture to choose the right IGORA VIBRANCE[®] Activator
- Identify the white hair percentage on the re-growth to choose the right mixing ratio between Natural and Fashion shade
- Identify the color on the mid-lengths and ends (depth and tone direction) to choose the desired tone

IGORA VIBRANCE shades may appear darker during the development time. The shade depth is in line with the indicated number on the shade.

EXPERTTIP

CHOOSING THE RIGHT CONSISTENCY

The IGORA VIBRANCE Activator System allows you to choose between a Gel or soft Cream consistency.

• The IGORA VIBRANCE Activator Gel 1.9% / 6 Vol. contains a gel-ifying agent which creates a unique Gel consistency ideal for bottle applications like quick services at the basin.

anation of DUAL-SYSTEA



 The IGORA VIBRANCE Activator Lotions 1.9% / 6 Vol. and 4% / 13 Vol.
 contain a special thickening agent, which transforms the liquid color into a cream consistency enabling precise, easy and fast application.



IGORA VIBRANCE is formulated with an easy 1:1 mixing ratio on all shades.

ACTIVATOR STRENGTH

| | Mixing Ratio | Activator strength | Levels of lift | Usage | Development Time |
|----------------|--------------|-----------------------|--|--|---------------------|
| next page | Mix 1:1 | 1.9% / 6 Vol. | None | Dual-System Application: Refreshing mid - lengths and ends* Pastel toning & Neutralization Tone-on-tone services Coloring darker White hair blending up to 30% | |
| APPLICATION on | MIX III | 4% / 13 Vol. | Soft brightening (up to 1 level on light bases) | Dual-System Application: Refreshing mid – lengths and ends Optimal vibrancy with fashion shades White blending up to 70% with Natural Extra Shades | 5-20 min |

GUIDELINES WHITE HAIR BLENDING

| % of white hair | Shade Selection | Activator Strength | Development Time | |
|-----------------|---|--------------------|------------------|--|
| 0-30% | Natural and Fashion Shades (both can be used alone) | 1.9% / 6 Vol. | | |
| 30-50% | Natural and Fashion Shades (both can be used alone) | 4% / 13 Vol. | 20 min | |
| 50-70% | Mix Natural Extra Shade with Fashion Shade (re-growth application only) | 4% / 13 Vol. | | |
| 70-100% | Use IGORA ROYAL® (permanent hair co | 30-45 min | | |

GUIDELINES FOR CLEAR GLOSSING AND DILUTION

IGORA VIBRANCE[®] CLEAR 0-00 is a non-pigmented formulation and can be used as follows:

USAGE INSTRUCTIONS: Gloss Service/After Color Service:

Diluter:

- To give the hair an extra boost of shine, apply product generously from regrowth to ends (without Activator)
 Incredition
- Leave for 5 20 min. depending on hair condition and rinse off thoroughly
- Add the desired amount of Clear 0-00 to the chosen IGORA VIBRANCE shade
- Increase the amount of Activator accordingly, always maintaining a 1:1 mixing ratio with the shade and Activator
- View mixing table below for more details

To be used:

- stand alone gloss service
- after a root coloration to refresh dull mid-lengths and ends
- to dilute IGORA VIBRANCE shades, reducing depth and intensity
- to create pastel tone directions

| Dilution Color depth | 1, 2, 3, 4, 5 | 6, 7, 8, 9 | Recommended mixing ratio (always respect the 1:1 mixing ratio with IGORA VIBRANCE Activator) |
|-------------------------|--|------------|---|
| Full intensity | | | 60g of IGORA VIBRANCE shade |
| Moderate dilution | | | 45g of IGORA VIBRANCE shade 15g of IGORA VIBRANCE Clear 0-00 |
| Soft dilution | | | 30g of IGORA VIBRANCE shade 30g of IGORA VIBRANCE Clear 0-00 |
| DILUTING A S | Fashion Shades. HADE will reduce e blending. | | PAK ON THE |
| EXPERT TIP | | | 7 ⁰ / ^K Cg |

GUIDELINES FOR **MIXING BOOSTERS**

| | | Tonal intensity | 1, 2, 3, 4, 5 | 6 & 7 | 8 & 9 | | | |
|---|---|--------------------|---|---|---|--|--|--|
| C | Neutralizing Boosters: 0-11, 0-22, 0-33 Neutralizing additive to | Soft Results | Add up to 15% of the Booster 10g per 60g of IGORA VIBRANCE | Add up to 5% of the Booster 3g per 60g of IGORA VIBRANCE | Add up to 2,5% of the Booster 1,5g per 60g of IGORA VIBRANCE | | | |
| | provide cool tonal directions to be added to IGORA VIBRANCE [®] shades | Intense Results | Add up to 25% of the Booster 15g per 60g of IGORA VIBRANCE | Add up to 10% of the Booster 6g per 60g of IGORA VIBRANCE | Add up to 5% of the Booster 3g per 60g of IGORA VIBRANCE | | | |
| | Fashion Boosters: 0-55, 0-77, 0-88, 0-89, 0-99 Additive to boost fashion | Soft Results | Add up to 25% of the Booster 15g per 60g of IGORA VIBRANCE | Add up to 10% of the Booster 6g per 60g of IGORA VIBRANCE | Add up to 5% of the Booster 3g per 60g of IGORA VIBRANCE | | | |
| | tone directions on all bases. To be added to IGORA VIBRANCE shades | Intense Results | Add up to 30% of the Booster 20g per 60g of IGORA VIBRANCE | Add up to 20% of the Booster 12g per 60g of IGORA VIBRANCE | Add up to 10% of the Booster 6g per 60g of IGORA VIBRANCE | | | |

When adding a Booster to a selected IGORA VIBRANCE shade, the amount of Activator must be increased proportionally. When adding a Booster into the color formula, keep in mind that the amount of the Booster may influence the color depth.

EXPERT TIP

GUIDELINES FOR PRE-PIGMENTATION USING IGORA VIBRANCE

Pre-pigmentation is recommended when coloring 2 or more levels darker and/ or to ensure the desired tone direction on porous (pre-lightened) hair. The prepigmentation shade depends on the desired level of the IGORA ROYAL[®] or IGORA VIBRANCE target shade.

| Level of target shade | Recommended IGORA VIBRANCE Shade | Activator | Mixing Ratio |
|--|-------------------------------------|---------------|--------------|
| 8- Light Blonde 7- Medium Blonde | 0-55 Booster | | |
| 6- Dark Blonde 5- Light Brown | 0-77 Booster | 1.9% / 6 Vol. | 1:1 |
| 4- Medium Brown 3- Dark Brown 1- Black | 0-88 Booster | | |

RINSING:

At the end of the development time, add a small amount of warm water, gently emulsify and rinse out thoroughly until water runs clear and blow-dry the hair.

APPLICATION METHODS

| DUAL-SYSTEM APPLICATION is a professional application method that combines permanent hair color for area with demi-permanent hair color for the mid-lengths and ends. This systhair lengths and ends in optimal condition for more vibrant shine and a gent Start application on dry hair 1. Apply IGORA ROYAL[®] to re-growth taking fine sections (leave to devel 2. Apply IGORA VIBRANCE[®] evenly to mid-lengths and ends (leave to develop for another 10-20 min.) | stem helps keep stle touch. |
|--|--|
| FULL HEAD APPLICATION Start application on dry or towel-dried hair Part the hair into 4 quadrants Apply evenly from re-growth to mid-lengths and ends DEVELOPMENT TIME: 10 - 20 min. | |
| GLOSSING, CLEAR GLOSS, PASTEL TONING & NEUTRALIZATION IGORA VIBRANCE comes with 8 9.5-Toners, 5 NEW 10- Toners and a C Use to neutralize after lightening services or to create beautiful pastel tone NEUTRALIZATION AFTER LIGHTENING SERVICES: | CLEAR 0-00. |
| Apply IGORA VIBRANCE Toner evenly to towel-dried hair | EXPERT TIP |
| PASTEL TONING: Pre-Lighten hair to level 9 or lighter Apply IGORA VIBRANCE Toner evenly to towel-dried hair DEVELOPMENT TIME: dovelop visually for 5-20 min | neutralize or adjus the desired tone. Follow instruction in the GUIDELINI FOR MIXING |

• DEVELOPMENT TIME: develop visually for 5-20 min.



PLACEMENT OR FREEHAND APPLICATION

- Start application on dry hair.
- · Isolate selected strands in foils or work with a freehand technique to create multi-dimensional results
- DEVELOPMENT TIME: 10 20 min.

RINSING:

At the end of the development time, add a small amount of warm water, gently emulsify and rinse out thoroughly until water runs clear. Then follow Post Coloration Treatment below.

POST COLORATION TREATMENT

Shampoo with FIBRE CLINIX TRIBOND OR VIBRANCY Shampoo. For long-lasting, intense color results use FIBRE CLINIX TRIBOND OR **VIBRANCY** Conditioner or Treatment.

> EXPERT TIP To maintain color longer, make sure clients take home FIBRE CLINIX VIBRANCY range.




BOOSTERS.

SERVICE OPPORTUNITIES

 \downarrow \forall \exists

| SERVICES | ACTIVATOR GEL 1.9% / 6 VOL. | ACTIVATOR LOTION 1.9% / 6 VOL. OR 4% / 13 VOL. |
|--|--|--|
| Dual-System Application/ Refresh | Refresh faded mid-lengths and ends, while developing permanent color at re-growth | Refresh and renew faded mid-lengths and ends, while developing permanent color at re-growth Harmonize tone from re-growth to ends |
| Tone-on-tone | Enhance, enrich, change, match, tone down, or intensify natural or color-treated hair Create depth on re-growth area on lighter natural bases | Enhance, enrich, change, match, tone down, or intensify natural or color treated hair |
| White hair blending | • Blend up to 30% white hair | Natural and Fashion shades blend up to 50%, Natural Extra shades (-00) shades, blend up to 70% white hair * |
| Pastel Toning | Add a pastel hue on natural light bases, pre-lightened or highlighted hair | |
| Neutralization | Neutralize unwanted tone direction | |
| Coloring Darker | To add depth on porous, pre-lightened bases (up to 2 levels) | |
| Clear Glossing | Deposit shine only (can be used without IGORA VIBRANCE[®] Activator) | |

10



BREAK THE BRASS

Hair is pre-lightened with IGORA® VARIO BLOND Super Plus, mixed 1:2 with IGORA ROYAL® Oil Developer 6% / 20 Vol. or 9% / 30 Vol. on mid-lengths & ends depending on base color, IGORA ROYAL Oil Developer 3% / 10 Vol. on the re-growth

COLOR FORMULA: IGORA VIBRANCE 9.5-1 & CLEAR 0-00 (1:1) mixed with VIBRANCE Activator Gel 1.9% / 6 Vol.







STEP 1

After pre-lightening use shampoo & conditioner to create an even hair canvas before applying the IGORA VIBRANCE® Toner

STEP 2

- Mix equal parts of IGORA VIBRANCE 9.5-1 and CLEAR 0-00 and add IGORA VIBRANCE Activator Gel 1.9% / 6 Vol. in a ratio 1:1
- Apply on damp hair using applicator bottle



STEP 3

- Develop for 5 20 minutes
- Develop visually until the desired neutral effect is achieved

TIPS & TRICKS

When neutralizing brassy/yellow tones on the mid-lengths and ends: - apply the neutralizing shade to the mid-lengths and ends, develop visually 5-10 minutes. - apply the neutralizing shade to the re-growth area, develop visually up to 5 minutes. Use instead the new ready-to-use IGORA VIBRANCE 10-1, no need to dilute the selected shade with the CLEAR shade!

EXTRA TIP

PAINT ME PASTEL

COLOR FORMULAS:

Use following shade-combinations all mixed 1:1 with IGORA VIBRANCE[®] Activator Gel 1.9% / 6 Vol. **COLOR 1:** IGORA VIBRANCE 9.5-1 + 0-00 (1:1) **COLOR 2:** IGORA VIBRANCE 9-7 + 0-00 (1:1) **COLOR 3:** IGORA VIBRANCE 9.5-49 + 0-00 (1:1)



VIBRANCE TONE ON TONE COLORATION

ALCOHOL-FREE



STEP 1

• Start with clean, damp hair

STEP 2

- Start in the nape area and apply COLOR 1
 2 in from the scalp
- Alternate COLOR 1, COLOR 2 and COLOR 3 section by section on mid-lengths and ends



STEP 3

· Continue the technique on the remaining 2 sections



TIPS & TRICKS


STEP 4 Leave to develop for 20 minutes

Take VERTICAL SECTIONS instead of horizontal. This provides a seamless fusion of colors used when hair is styled. Horizonal sections may result in the color being too dominant on the top section. Use instead the new ready-to-use IGORA VIBRANCE® 10- shades, no need to dilute with the CLEAR shade!

EXTRA TIP



TONE COLORATION



COLOR REBEL

COLOR FORMULAS: COLOR 1: IGORA VIBRANCE® 9-7 + 7-77 (1:1) with Activator Gel 1.9% / 6 Vol. COLOR 2: IGORA VIBRANCE 0-89 + CLEAR 0-00 with Activator Gel 1.9% / 6. Vol

COLOR 3: IGORA VIBRANCE 9-7 with Activator Gel 1.9% / 6 Vol.

16

VIBRANCE TONE ON TONE COLORATION ALCOHOL FREE



STEP 1

- Start with clean dry hair
- Starting at the crown, section the hair from ear to ear
- Clip the front section of the hair forward
- Clip the back section of the hair



STEP 2

Using foils alternate the effect colors COLOR 2 and COLOR 3 in thin slices throughout the front section



STEP 3

Apply COLOR 1 from root to ends on the rest of the hair (do not forget to also apply color at the base of each foil to create a shadow effect)

TIPS & TRICKS

To CUSTOMIZE THE COLOR RESULT choose complementary shades to be used in thin slices as follows: • Same as target shade but lighter • Strong fashion mix tone to break color and create fusion effect




VIBRANCE TONE ON TONE COLORATION

GLOSS BOSS

COLOR FORMULA: IGORA VIBRANCE[®] CLEAR 0-00





VIBRANCE

standards Standards EC O O RAVe



STEP 1 Shampoo and towel dry the hair



STEP 2

Apply IGORA VIBRANCE[®] CLEAR 0-00 pure, no mixing with Activator Lotion needed, as no pigments are involved, only additional gloss is added



STEP 3 Comb through for even distribution and saturation of product



STEP 4 Develop for 5-20 minutes and rinse thoroughly

The 0-00 Clear can also be used to REDUCE PIGMENT CONCENTRATION in highly pigmented shades

TIPS & TRICKS

VIBRANCE

19

Schwarzkopf



TEMPTING TONES

COLOR FORMULAS:

VIBRANCE

COLOR 1: IGORA VIBRANCE[®] 6-68 mixed 1:1 with Activator Lotion 4% / 13 Vol. COLOR 2: IGORA VIBRANCE 0-22 with Activator Gel 1.9 % / 6 Vol. 1:1 COLOR 3: Lavender mix IGORA VIBRANCE 9.5-19 + 0-22 + 0-99 (6:1:1) (i.e. IGORA VIBRANCE 9.5-19 60g + 0-22 10g + 0-99 10g) and add same amount of IGORA VIBRANCE Activator Gel 1.9% / 6 Vol.



STEP 1

- Start with clean, dry hair
- Section the hair as shown, creating a square section in the back of the head and a rectangle section on only one side of the head all the way to the face
- Pre-lighten the square section using back to back foils with IGORA® VARIO BLOND Plus mixed (1:2) with IGORA ROYAL® Oil Developer 6% / 20 Vol. or 9% / 30 Vol. depending on base color, leaving 2 in at re-growth



STEP 2

- Pre-lighten the rectangular side section with IGORA VARIO BLOND Plus using IGORA ROYAL Oil Developer 6% / 20 Vol. or 9% / 30 Vol. depending on base color, leaving 0.25 in at re-growth.
- After foils have reached a level 9, apply IGORA VARIO BLOND Plus mixed (1:2) with IGORA ROYAL Oil Developer 3% / 10 Vol. at re-growth area in-between foils



STEP 3

- Apply COLOR 1 to all remaining sections
- Leave to develop for 20 minutes
- Rinse and dry the hair



STEP 4

- Dry pre-lightened sections for optimal application.
- Apply COLOR 3 to the top and bottom sections and COLOR 2 to the middle section
- Leave to develop for 20 minutes



To prevent intermixing of the individual tones, we suggest rinsing the colors separately.



ONE TWO GORGEOUS

COLOR FORMULAS

Pre-pigmentation using 0-77 mixed with IGORA VIBRANCE[®] Activator Gel 1.9% / 6 Vol COLOR FORMULA: IGORA VIBRANCE 4-6 + 4-0 (3:1) mixed with equal parts IGORA VIBRANCE Activator Gel 1.9% / 6 Vol.





STEP 1

- Pre-pigment the pre-lightened sections using IGORA VIBRANCE[®] 0-77 mixed with IGORA VIBRANCE Activator Gel 1.9% / 6 Vol
- Develop for 20 minutes
- Rinse and blow dry



STEP 2

- Use IGORA VIBRANCE 4-6 + 4-0 (3:1) with 1.9% / 6 Vol. Activator Gel
- Apply from re-growth to ends starting in the nape area




STEP 3

• Comb through for even distribution and saturation of product



STEP 4Develop for 20 minutes and then rinse thoroughly





DETERMINING THE

| Technique | Customer Wish | Natural Base | Percentage of White | Current hair color in mid- lengths & ends: 1) depth 2) tone direction | Hair Texture | Color Formulation |
|----------------------------|---|---------------|------------------------|--|---------------------------------------|--|
| Full head application | Medium blonde gold -copper | 7 | 0% | Depth: 7- / 8- Tone direction: -5 | Previous colored, Normal to dry | IGORA VIBRANCE® • 7-57, 4% / 13 Vol. [1:1] 10- 20 min. |
| Dual-System Application | Medium blonde gold –copper | 7 | 80%- 100% | Depth: 7- / 8- Tone direction: -5 | Previous colored, Normal to dry | Re-growth: • IGORA ROYAL® 7-57 + 7-0 (2:1) + 6 % / 20 Vol. [1:1] 10- 20 min. Mid- lengths and ends: • IGORA VIBRANCE 7-57 + 4 % / 13 Vol. [1:1] 10- 20 min. |
| Glossing | Soft tonal cendré/violet reflects and shine effect | 8 | 0%- 30% | Depth: 8- /9- /10- Tone direction: soft -5 | Pre-lightened, Normal to dry | IGORA VIBRANCE • 0-00 + 8-19 1:1, 1.9% / 6 Vol. [1:1] 5-20 min. |
| Freehand / Placement | Color Placements | Pre-Lightened | 0% | Depth: 10- Tone direction: soft -5 | Pre-lightened, Normal to dry | IGORA VIBRANCE • 0-89 + 0-00 1:2, 1.9% / 6 Vol. [1:1] • 0-88 + 0-00 1:1, 1.9% / 6 Vol. [1:1] • 0-77 + 0-00 1:1, 1.9% / 6 Vol. [1:1] • 0-33 + 0-00 1:3, 1.9% / 6 Vol. [1:1] 10-20 min. |

ALLERGY

After your **Professional Consultation** you need to carry out an Allergy Alert Test 48 hours prior to proceeding with a color service

- Perform the Allergy Alert Test on an area of skin sized approximately 0.5 in x 0.5 in on the inside of the elbow.
- Apply a small amount of the Color Crème in a thin layer on the inside of the elbow with a cotton ball and leave uncovered for 45 min.
- Avoid contact with clothes.
- After 45 min., wash off the Color Crème/Gel carefully with lukewarm water.
- If any reaction occurs during the development time or during the following 48 hours, rinse immediately and do not use the product.
- This test represents an important precaution. However, be aware that even if an Allergy Alert Test has been carried out the client may still experience an allergic reaction.
- The Allergy Alert Test is not a guarantee of avoiding future allergic reactions.
- PLEASE REFER TO THE INSTRUCTIONS FOR USE LEAFLET

PORTFOLIO OVERVIEW





IGORA VIBRANCE®

| Question | Answer |
|---|---|
| What is the main benefit of the 1:1 mixing ratio? | The formula with 1:1 mixing ratio allows faster mixing and more efficient application. |
| Please define the key benefits of "moisture protecting complex". | The formula with AQUAXYL[™] stabilizes the hairs inner moisture level during the development time. Together with up to 40% less alkaline agents (MEA)* it thus creates a clean canvas for an even color result and protects against hair breakage. The alcohol-free formula enriched with Vitamin B3 and B5 shields and evens the hair surface for vibrant shine. |
| Why is the formula more efficient? | The liquid formula allows for faster mixing and the Gel and Cream consistencies saturate the hair quicker, thus less product is needed compared to the previous formula. |
| What are the 4 main advantages of IGORA VIBRANCE for your business and clients? | Grow sales by capitalizing on all demi service opportunities (Dual-System Application, Toning (Tone-on-tone), White Hair Blending, Pastel Toning, Neutralization, Coloring Darker, Clear Glossing) Increase Ticket Price through Add-On services (Clear Glossing, Pastel Toning, Color Refreshments) Increases Client Loyalty through harmonious Dual-System Application with IGORA ROYAL[®] and an overall optimal color result. Bring new clients to the salon (Young Target Group) - low commitment color opportunities for clients who seek a moderate change in color. |
| How many shades are in the portfolio? Please explain shade assortment benefits. | The assortment of IGORA VIBRANCE includes 81 Shades. By adding Boosters, Pastels and the CLEAR 0-00, the color range can be expanded into a holistic range with substantial creativity. A key benefit is the possibility to match IGORA ROYAL for the Dual-System Application. |
| What is the development time of IGORA VIBRANCE? | The development time of IGORA VIBRANCE is up to 20 minutes. For global full head & re-growth application we recommend 10-20 minutes and 5-20 minutes for a Gloss Service. |
| What is the longevity of IGORA VIBRANCE? | The longevity depends on the chosen shade. For the Natural, Natural Extra and Fashion shades it is up to 25 shampoos. Pastel Shades and Boosters up to 12 shampoos Level 10 toners up to 6 shampoos. |
| Is IGORA VIBRANCE suitable for free-hand techniques? | Yes, you can create multi dimensional color results in combination with a freehand technique. |
| What is the percentage of white hair blending? | The white hair blending of the IGORA VIBRANCE Naturals and Fashion shades is up to 50% and the Naturals Extra is up to 70%. |
| What are the key services of the IGORA VIBRANCE? | Key services include Dual-System Application, Tone-on-tone, White Hair blending, Pastel Toning, Neutralization, Coloring Darker and Clear Glossing. |
| What are the NEW Level 10 Toners? | The NEW IGORA VIBRANCE Level 10 Toners are the ideal toning solution for light blonde hair. A new line of 5 dedicated ready-to-use shades with beautiful tone directions allow you to create the light and glamorous blonde result you are looking for – no extra diluting needed. |





MORE VIBRANT SHINE!







@SchwarzkopfUSA



 $@{\sf SchwarzkopfProfessionalUSA} \\$



 ${\small Schwarzkopf-Professional USA.com}$

youtube.com/SchwarzkopfProfessionalUSA

IDH# 2882532 © 2022 Henkel Corporation

Together. A passion for hain."